# Inference on Predicted Data: Examples from Verbal Autopsies and BMI

# **Adam Visokay**







**November 12, 2024** 

#### **Our Team!**





Sasha Johfre



**Trinity Fan** 



Jeff Leek



Kentaro Hoffman



Li Liu



Stephen Salerno



Tyler McCormick

#### **Overview**

Adam Visokay
Department of Sociology
University of Washington PhD Student
Max Planck Institute for Population Research Affiliated Student

#### Roadmap for today

- 1. Estimation versus Prediction
- Inference on Predicted Data (IPD)
- 3. Verbal Autopsy Narratives
- 4. BMI as Prediction Algorithm
- 5. Q&A



#### **Estimation versus Prediction**



#### **Inference on Predicted Data**

Estimation: 
$$y = \beta X_{\text{train}} \rightarrow \hat{\beta}$$

Prediction: 
$$\beta X_{\text{test}} = \hat{y}$$



# Inference on Predicted Data (IPD)

Estimation: 
$$y = \beta X_{\text{train}} \rightarrow \hat{\beta}$$

Prediction: 
$$\hat{\beta}X_{\text{test}} = \hat{y}$$

**IPD:** 
$$\hat{y}_{AI} = \beta X_{train} \rightarrow \hat{\beta}_{AI}$$



### **Inference on Predicted Data (IPD)**

What's the association between education (X) and income (y)?  $\longrightarrow$   $\beta$ 

Predict income (y) given education (X) = y



## **Inference on Predicted Data (IPD)**

What's the association between education (X) and income (y)?  $\longrightarrow$   $\beta$ 

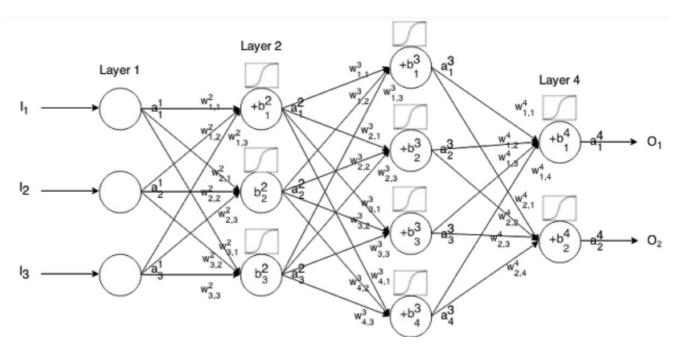
Predict income (y) given education (X) = y

Estimate association between education (X)  $\longrightarrow \beta_{A}$  and AI predicted income (y)



#### **Predicted Data Is Often Practical**

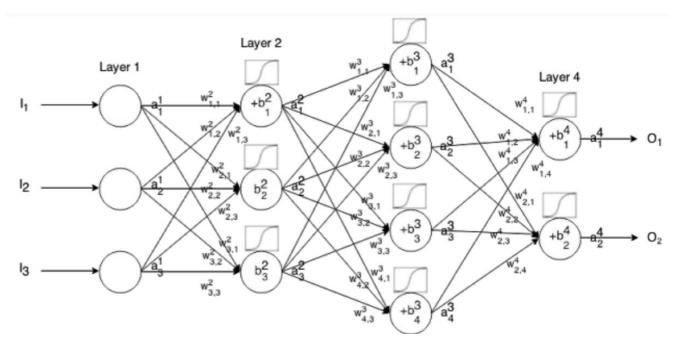
# 





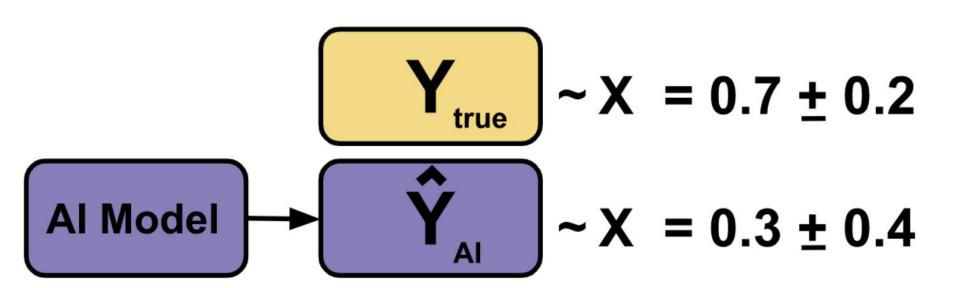
#### **Predicted Data Is Often Practical**

# 





#### **But IPD leads to Invalid Uncertainty and Potential Bias**



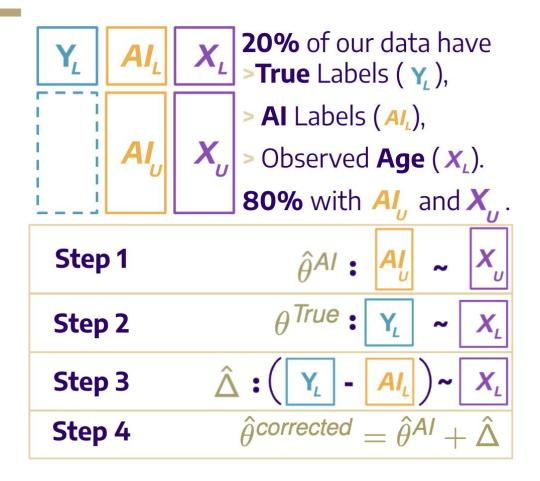


#### **IPD Correction Procedure**





#### **IPD Correction Procedure**





# **Verbal Autopsy (VA)**



#### **Verbal Autopsy (VA)**

Fewer than one-third of deaths worldwide assigned medically certified cause (Horton, 2007)

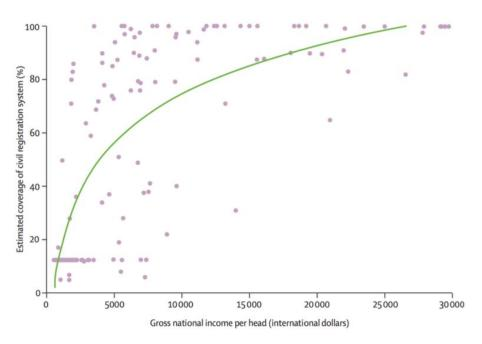



Figure: Source: Setel et al. 2007. Association between estimated coverage of civil registration and gross national income per head, 1998-2004.



## **Verbal Autopsy (VA)**

Interviews with caregivers of the deceased.

#### structured questionnaire



#### free text narrative

#### UNPROCESSED VA TEXT NARRATIVE

Deceased started to ill while at working place, He came home while experiencing cough with chest pain, difficult in breathing, tiredness and blood vision. The after visited Belfast clinic to get treatment but no improvement. Afterwards deceased complained of stomach pain. Then after experienced diarrhea. He was given traditional medicine but did not change. Afterwards he vomiting worms and diarrhea continued. He continued using traditional medicine and the condition remains the same. Three days before death deceased sneezed a thing like a worm. He died at home and he also experienced hot body. It was examined that his chest and throat developed wounds. Treatment given but no change. His lower lip also had rash that at time chapping and a lot of blood will comes out. After treatment that lip became healed He was taken to traditional healer, but condition unchanged. He was taken Tintswalo hospital, where he was admitted Oxygen supplier was given but he finally passed away on the third day at hospital. A week before death he complained about body pain. At the beginning deceased also had cough and complained of headache during the night only throughout the illness. A month before death he experienced hiccup which continued until death but recurrent, he skips days not defecating When defecate the stool were hard then after yellowish and black few days before death. Deceased also developed ring worms on both checks but healed before death

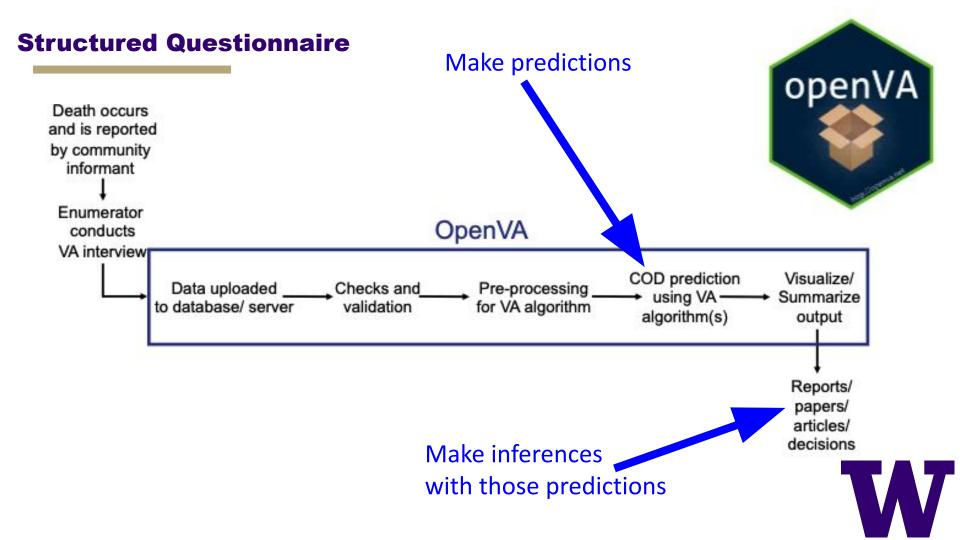
#### PROCESSED VA TEXT NARRATIVE

[cough], cough], chest, 'pain', 'tiredness', blood', 'vision', stomach', 'pain',' 'vomit', worms', 'diarrhea,' sneezed', 'worm', 'hot', chest', 'throat', 'lip', 'rash', 'chapping', 'blood', 'lip', 'pain', 'cough', 'headache', 'hiccup', 'defecating', 'defecate', 'stool', 'yellowish', 'ring', 'worms']

Mapundu et al. 2024

Interviews are burdensome on respondents (~2hr, repetitive, impersonal).





#### **Text Narratives and Language Modeling**

#### **Research Questions:**

1. What if we use only the text narratives of the VA?

#### UNPROCESSED VA TEXT NARRATIVE

Deceased started to ill while at working place, He came home while experiencing cough with chest pain, difficult in breathing, tiredness and blood vision. The after visited Belfast clinic to get treatment but no improvement. Afterwards deceased complained of stomach pain. Then after experienced diarrhea. He was given traditional medicine but did not change. Afterwards he vomiting worms and diarrhea continued. He continued using traditional medicine and the condition remains the same. Three days before death deceased sneezed a thing like a worm. He died at home and he also experienced hot body. It was examined that his chest and throat developed wounds. Treatment given but no change. His lower lip also had rash that at time chapping and a lot of blood will comes out. After treatment that lip became healed He was taken to traditional healer, but condition unchanged. He was taken Tintswalo hospital, where he was admitted Oxygen supplier was given but he finally passed away on the third day at hospital. A week before death he complained about body pain. At the beginning deceased also had cough and complained of headache during the night only throughout the illness. A month before death he experienced hiccup which continued until death but recurrent, he skips days not defecating When defecate the stool were hard then after yellowish and black few days before death. Deceased also developed ring worms on both checks but healed before death

#### PROCESSED VA TEXT NARRATIVE

[cough], cough], chest, pain', tiredness', blood', vision', stomach', pain', 'vomit', worms', diarrhea', sneezed', wom', hot', chest, 'thorat', 'lip', rash', chapping', blood', lip', pain', 'cough', headache', hiccup,'' defecating', 'defecate', stool', 'yellowish', 'ring', 'worms']

Mapundu et al. 2024

2. Does IPD correction change our conclusions?



#### **Data**



Home Countries Series and Systems Organizations Keywords IHME Data About the GHDx

Home > Survey

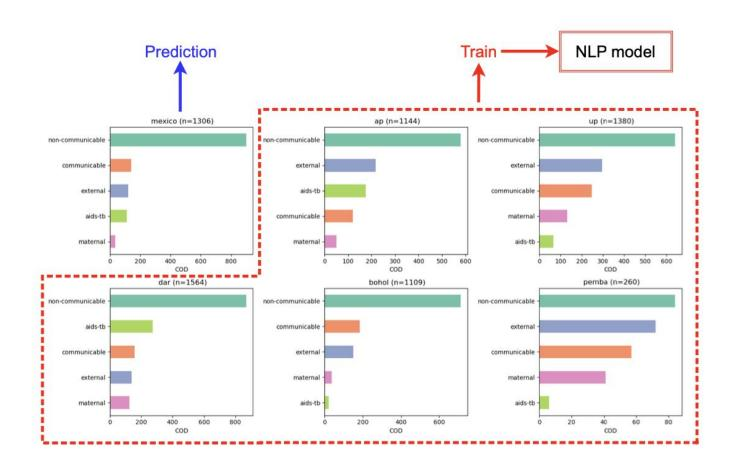
Population Health Metrics Research Consortium Gold Standard Verbal Autopsy Data 2005-2011

- adult deaths (n=6763)
- both traditional and verbal autopsies
- 6 sites, 4 countries
- 5 COD [Communicable, Non-communicable, Maternal, AIDS-TB, External]

W

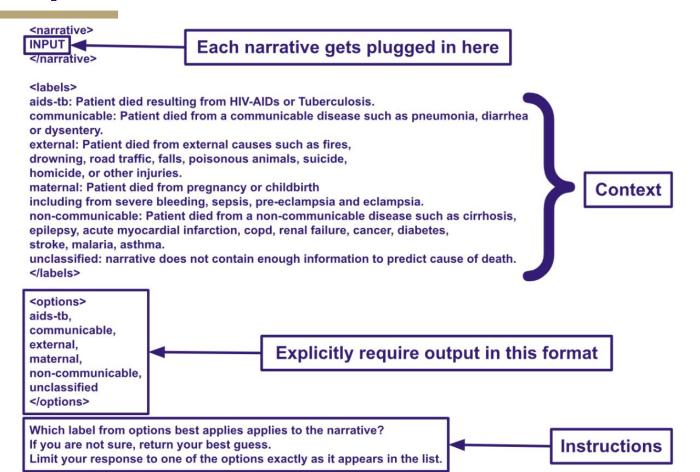
Validation set allows us to evaluate our experiment!

#### **Leave-One-Out Prediction**

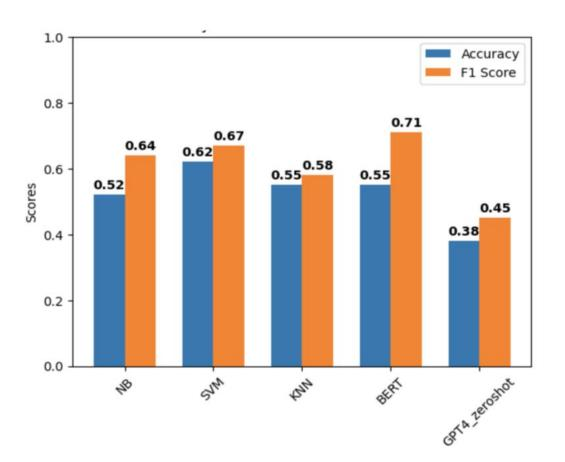




#### **LLM Prompt**



## **Prediction Accuracy**





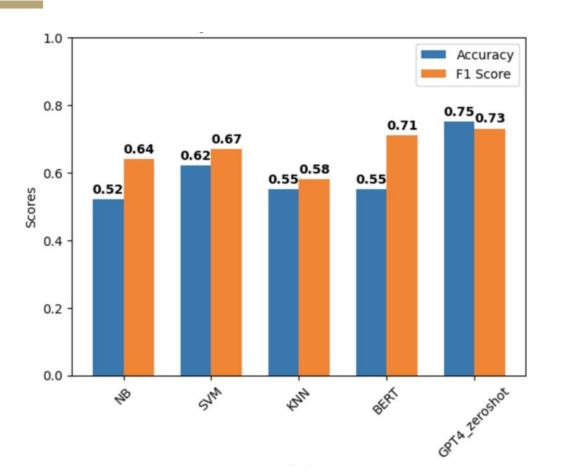
#### **Closer Look at GPT-4 Predictions**

prediction	gs_cod	narrative
The narrative does not provide enough information to determine a cause of death.	aids-tb	respondent thanked for being visited
The narrative does not provide enough information to determine the appropriate label.	non- communicable	client had no additional point
The narrative does not provide enough information to determine the cause of death.	non- communicable	the client thanked for service which provided in the hospital_x000d_x000d_\nthe client transfer death certificate to their original home [place]
The narrative does not provide information related to any of the labels.	communicable	the client thanked for the service
The narrative does not provide enough information to determine the cause of death.	communicable	no comment

 GPT-4 fails to classify 1503 of the 6763 cases. These 1503 text narratives contain no useful information.

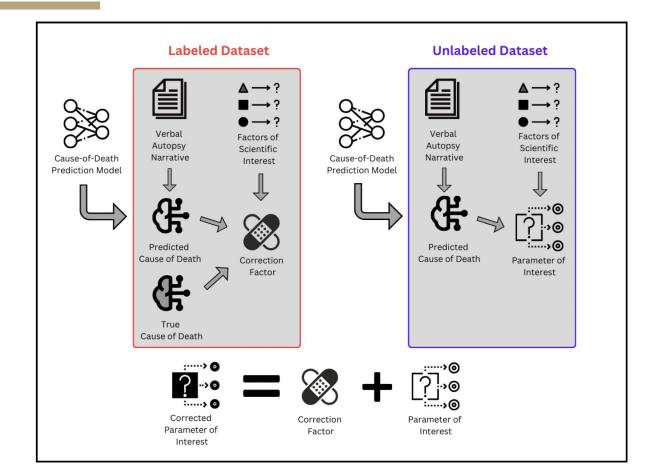


### **GPT-4 Actually Makes Good Predictions!**





#### **IPD** on Predicted COD





### **Regularized Loss Function**

$$\mathbb{E}[\ell_{\theta}(X_{L}, Y_{L})] + \lambda \left(\mathbb{E}[\ell_{\theta}(X_{U}, \hat{Y}_{U}^{AI})] - \mathbb{E}[l_{\theta}(X_{L}, \hat{Y}_{L}^{AI})]\right)$$



### **Regularized Loss Function**

$$\mathbb{E}[\ell_{\theta}(X_{L}, Y_{L})] + \lambda \left( \mathbb{E}[\ell_{\theta}(X_{U}, \hat{Y}_{U}^{AI})] - \mathbb{E}[l_{\theta}(X_{L}, \hat{Y}_{L}^{AI})] \right)$$

Lambda is a tuning parameter in [0,1]

Lambda = 0 when the predicted data are all **noise** 

Lambda = 1 when the predicted data are all **signal** 



## How does Age (X) vary with Cause of Death (y)?



### How does Age (X) vary with Cause of Death (y)?

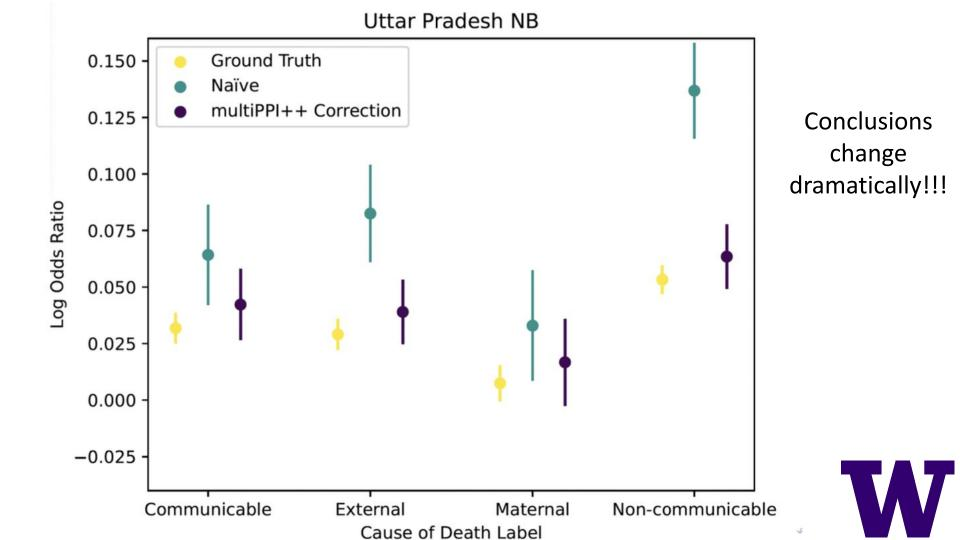
## multinomial logistic regression:

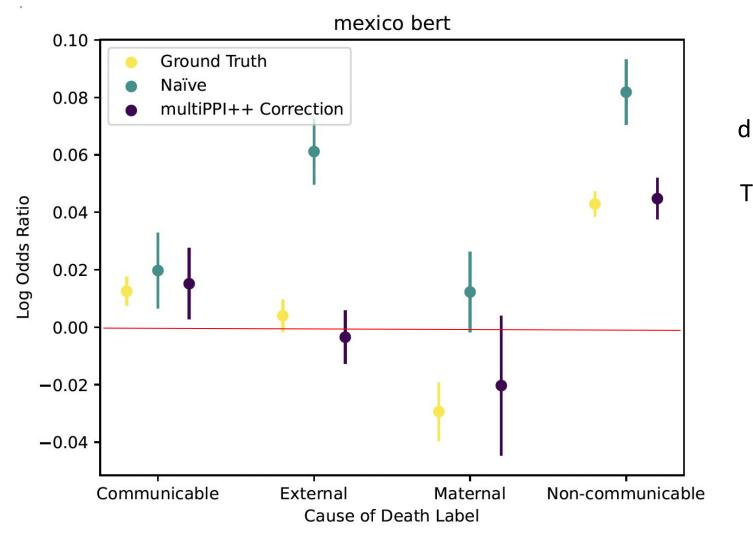
$$\log(\frac{p_{COD_i}}{p_{COD_{reference}}}) = \theta_0 + X_{age} * \theta_i$$

for  $\theta \in \{1, ..., 4\}$ 

- $\theta_1$ ,  $\theta_2$ ,  $\theta_3$ ,  $\theta_4$  are the multinomial regression coefficients when we regress  $COD \sim Age$ .
- With AIDS-TB as the left out reference category we have:
  - $\theta_1$ : For every one-unit increase in Age(yr), the log-odds of P(Y=**communicable**) (compared to AIDS-TB) are expected to increase by  $\theta_1$ .
  - $\theta_2$ : P(Y=external) are expected to increase by  $\theta_2$ .
  - $\theta_3$ : P(Y=maternal) are expected to increase by  $\theta_3$ .
  - $\theta_4$ : P(Y=non-communicable) are expected to increase by  $\theta_4$ .



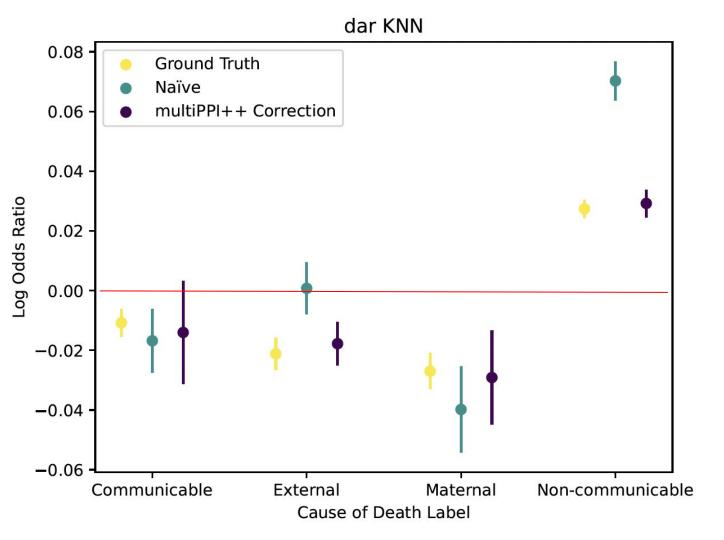




Conclusions change dramatically!!!

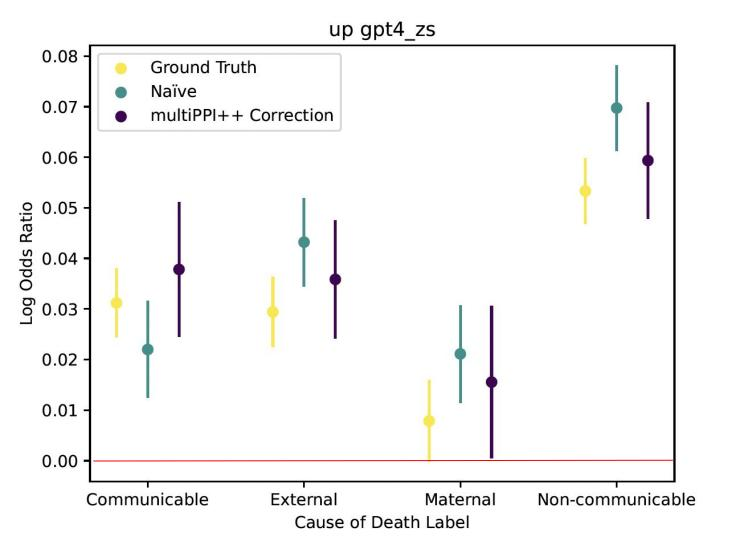
This time with BERT.





One more example with classical NLP





Not as dramatic, but naive estimates still exhibit substantial bias.



## **Switching Gears**



#### **Obesity**

Despite obesity's designation as a disease, it lacks a biologically specific definition (Kraemer, Berkowitz, and Hammer 1990).



#### **Obesity**

Despite obesity's designation as a disease, it lacks a biologically specific definition (Kraemer, Berkowitz, and Hammer 1990).

Can be measured a number of ways:

- 1. Total percentage body fat (DXA scan)
- Body Mass Index (BMI)
- Waist circumference ratio



#### **Obesity**

Despite obesity's designation as a disease, it lacks a biologically specific definition (Kraemer, Berkowitz, and Hammer 1990).

Can be operationalized a number of ways:

- Total percentage body fat (DXA scan)
- Body Mass Index (BMI)
- Waist circumference ratio


# Claim: The BMI is a Prediction Algorithm



#### **BMI** as **Prediction Algorithm**

BMI = weight (kg) / height (m)^2

"Healthy Weight"






#### **BMI** as Prediction Algorithm (noisy)

BMI = weight (kg) / height (m)^2

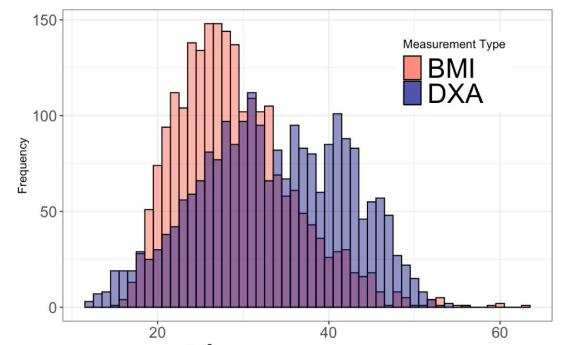
"Healthy Weight"



47% of patients had a fat percentage that did not correspond to their BMI classification (Monasor-Ortolá et al. 2021)



#### **NHANES 2017**

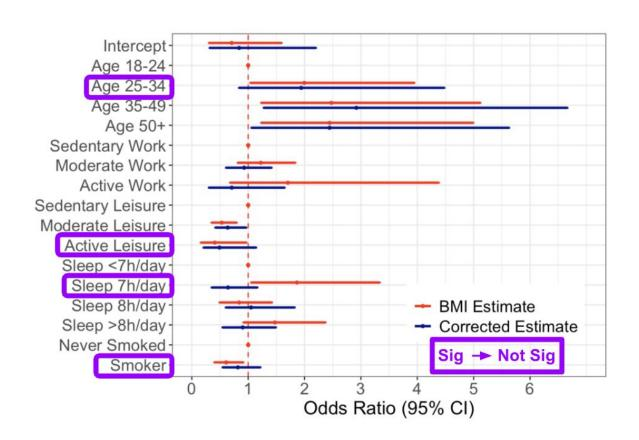


BMI: (kg/m²), DXA: (Total Body Fat Percentage)

47% of patients had a fat percentage that did not correspond to their BMI classification (Monasor-Ortolá et al. 2021)



#### **IPD Correction Procedure BMI -> DXA**





#### **Limitations**

#### Verbal Autopsy

- Multilingual translations are not lossless.
- 5 Cause of Death categories are too broad.
- Even "ground truth" traditional autopsies can be biased.

#### BMI

- Healthy weight as a concept is contested.
- No obvious "ground truth" measure of obesity.



#### **Conclusions**

- 1. IPD calibrates statistical inference when using predicted outcomes.
- 2. Text narratives can be used in place of the structured VA questionnaire.
- 3. Performing IPD on inference using BMI can lead to different conclusions.



#### Thank you!!

Contact:
Adam Visokay

<u>avisokay@uw.edu</u>

<u>https://avisokay.github.io/</u>



IPD software is available!

<u>Paper</u>

<u>Github</u>

<u>CRAN</u>





Full Paper Here

